





Ace Sanitary, Inc., formerly a division of the Ace Manufacturing Company was formed in 2004 to develop new business relationships. Initial product offerings were the Flex-Rite™ Sanitary Hose Line and Seal-Rite™ Hose Fittings. These products are now the core of our expanded product line. We work hard to know your business, assist you in problem solving, provide you with quality products and over 100 years of combined experience.



Visit acesanitary.com for new additions and most up-to-date product information

3 **Assembly Types** Radial Crimp, Molded, Reusable R-Series FDA/3-A - Rubber Hose R-Series FDA/3-A - Rubber Hose R-Series FDA/3-A - Rubber Hose F- Series FDA - Food Grade Hose **T- Series** Fluoropolymer Lined Hose **T- Series** Fluoropolymer Lined Hose S-Series Silicone Hose S-Series Silicone Hose 11 A-Series Specialty Tubing 13 P- Series PVC Hose I- Series Industrial Hose (Washdown & Steam) 15 **Specialty** Molded, Jacketed Hose 16 **Molded** Assembly Types & Ordering 17 **ReUseables** Assembly Types & Ordering 18 **Measurement & End Styles** 19 **Assembly** Part Number and Ordering 20 **General Hose** Installation Information 21 **Definitions** Industry Recognized Terms **Accessories** Clamps, Reducers, Supports, Etc. 22 23 **Accessories** Molded Labels, Racks, Custom Fab 24 **Equipment** Testing, Production, Marking 25 **Equipment** Washdown, Crimpers 26 **Product Selection** Cautionary/Warranty Statement 27 **Sizing** Fitting Specifier (Actual Size Drawings) 28 **Data Sheets** Product PDFs Available Online

Description

Page

Seal&Rite*

Radial Crimp

Rubber, Silicone, PVC & Fluoropolymer Lined Hoses



ACCEPTED BY: USDA Dairy

COMPLIANCE: ASME BPE 2014, FDA Grade "A" PMO

Our external crimp design provides a 360° fixed seal at the coupler stem to hose junction point that eliminates the possibility of product wicking between the hose and coupler. Unlike internal expansion, which can deform metal and yield die impressions, radial crimp technology will not interfere with the internal surface of the coupling stem. A full flow smooth bore transition is created after fabrication that eliminates ledges or crevices that can collect bacteria.

TwistLOC™ components become a single

Seal-Rite[™] radial crimp couplers are the

purest unitized assemblies available today.

TwistLOC™ components become a single unit that resist separation under severe applications. Internal surface finishes of 15 Ra or better. Each coupling stem is manufactured from 316L grade stainless steel and laser etched with a material traceability number, which is our commitment to quality. Seal-Rite radial crimped couplers are available for attachment on Flex-Rite™ hoses. A wide range of end styles, sizes 1/4" through 6" are available.

Molded



Detailed information on both these products can be found on page 16 and 17.



RDC Discharge



This lightweight discharge hose provides extra flexibility and smooth handling. (Meets 3-A* standards, USDA acceptance and is FDA compliant). Designed to be chemically resistant to mild caustic solutions. This discharge hose is well suited for overhead CIP wash units and capable of handling pressures up to 250 PSI.

RES High Temperature Suction & Discharge



This premium quality hose withstands rough handling and high temperatures and harsher **chemical** environments. A suction and discharge hose that will not impart taste or odor to products being transferred. (Meets 3-A* standards, USDA acceptance and is FDA compliant). Typical use includes: Non-Oily, Milk, Dairy, Food and Beverage, Chemical, Pharmaceutical and CIP Applications.

RCR Crush Resistant



Consistent flow is maintained by this crush resistant hose whether kinked, twisted or run over. It's designed with a monofilament helix to spring back to its original shape. (Meets 3-A* standards, USDA acceptance and is FDA compliant). Excellent for high traffic areas, the RCR delivers generous flow rates for wine, beer and other sanitary liquid food stuffs. Bacteria resistant construction delivers taste and odor free flow.

RCR-C Crush Resistant - Grounded



RCR-C is designed with the same rugged construction as our standard crush resistant hose. We've added a layer of protection for those applications where static discharge is a concern. (Meets 3-A* standards, USDA acceptance and is FDA compliant). This versatile hose has two multi-strand, copper wires to provide positive grounding and peace of mind.

MODEL	I.D.	0.D.		MIN. BEND RADIUS	WEIGHT PER FT.	VAC. IN HG.	LENGTH
RDC150	11/2"	2.07"	250 PSI	-	.98 lbs.	-	100'
RDC200	2"	2.59"	250 PSI	-	1.38 lbs.	-	100'
RDC250	21/2"	3.11"	250 PSI	-	1.78 lbs.	-	100'

TUBE White, FDA, 3-A*, Chlorobutyl **REINFORCEMENT** Spiral-plied synthetic fabric RECOMMENDED CLEANING CIP, COP

COVER Blue EPDM w/white stripe TEMP. RANGE -40 to 225°F

MODEL	I.D.	0.D.	WORKING Pressure	MIN. BEND RADIUS	WEIGHT PER FT.	VAC. IN HG.	LENGTH
MODEL	1.0.	0.5.	INESSONE	IIADIOS			LLINGIII
RES050	1/2"	.94"	150 PSI	2.0"	.28 lbs.	29"	130'
RES075	3/4"	1.22"	150 PSI	2.5"	.47 lbs.	29"	130'
RES100	1"	1.46"	150 PSI	3.5"	.57 lbs.	29"	130'
RES150	11/2"	2.00"	150 PSI	6.0"	.88 lbs.	29"	130'
RES200	2"	2.52"	150 PSI	8.5"	1.13 lbs.	29"	130'
RES250	21/2"	3.17"	150 PSI	11.0"	1.87 lbs.	29"	130'
RES300	3"	3.70"	150 PSI	13.0"	2.24lbs.	29"	130'
RES400	4"	4.72"	150 PSI	17.3"	3.32lbs.	29"	130'

TUBE White, FDA, 3-A*, EPDM REINFORCEMENT Two polyester spirals with dual wire helix RECOMMENDED CLEANING CIP, SIP, Autoclave

Note: EPDM not recommended for use with petroleum based fluids

COVER Blue EPDM Synthetic Rubber TEMP. RANGE -40 to 275° F

MODEL	I.D.	0.D.	WORKING PRESSURE	MIN. BEND RADIUS	WEIGHT PER FT.	VAC. IN HG.	LENGTH
RCR150	1 ¹ /2"	2.11"	250 PSI	6.9"	.91 lbs.	27"	100'
RCR200	2"	2.67"	250 PSI	9.5"	1.25 lbs.	27"	100'
RCR250	21/2"	3.20"	250 PSI	12.0"	1.66 lbs.	27"	100'
RCR300	3"	3.82"	250 PSI	15.0"	2.32 lbs.	27"	100'
RCR400	4"	5.08"	250 PSI	20.0"	2.86 lbs.	27"	100'

TUBE White, FDA, 3-A*, Chlorobutyl **REINFORCEMENT** Spiral-plied synthetic fabric with monofilament h RECOMMENDED CLEANING CIP, COP

helix	COVER Orange EPDM w/white strip TEMP. RANGE -30 to 225° F	
тепх	TEMP. KANGE -30 (0 225 F	

MODEL	I.D.	0.D.		MIN. BEND RADIUS	WEIGHT PER FT.	VAC. IN HG.	LENGTH			
RCR-C150	11/2"	2.11"	250 PSI	6.0"	.98 lbs.	27"	100'			
RCR-C200	2"	2.68"	250 PSI	8.5"	1.38 lbs.	27"	100'			
CALL FACTORY FOR 2-1/2" SIZE INFORMATION										
RCR-C300	3"	3.85"	250 PSI	15.0"	2.59 lbs.	27"	100'			

TUBE White, FDA, 3-A*, Chlorobutyl **COVER** Orange EPDM w/white strip **REINFORCEMENT** Spiral-plied synthetic fabric with monofilament helix & copper wire **TEMP. RANGE** -30 to 225° F RECOMMENDED CLEANING CIP, COP

ALL R-Series hose products meet/comply: USDA Class III requirements, FDA CFR Title 21.1772600, 3-A 18-03 *The 3-A 62-02, standard applies only to assemblies of 3/4" diameter and larger.

WARNING Working pressure ratings for all Flex-Rite™ brand hoses are based on 70° F (ambient temperature). Working pressure and vacuum ratings will decrease as temperatures increase. For "R" series applications that exceed 200° F contact manufacturer for suggestions.



RSD Suction & Discharge GRAY



Versatility makes this hose our most popular choice for **product** transfer and **CIP** applications. (Meets 3-A* standards, USDA acceptance and is FDA compliant). Rated for full suction and discharge use up to 150 PSI. The specially compounded tube is engineered to handle high temperatures, will not impart taste or odor and is highly resistant to common CIP solutions. A dual wire helix makes the RSD extremely flexible and easy to handle.

MODEL	I.D.	0.D.	WORKING PRESSURE	MIN. BEND RADIUS	WEIGHT PER FT.	VAC. IN HG.	LENGTH
RSD050	1/2"	1.00"	150 PSI	2.0"	.32 lbs.	29"	100'
RSD075	3/4"	1.25"	150 PSI	2.0"	.57 lbs.	29"	100'
RSD100	1"	1.50"	150 PSI	3.0"	.91 lbs.	29"	100'
RSD150	11/2"	2.06"	150 PSI	4.0"	1.03 lbs.	29"	100'
RSD200	2"	2.57"	150 PSI	4.5"	1.32 lbs.	29"	100'
RSD250	21/2"	3.12"	150 PSI	5.5"	1.84 lbs.	29"	100'
RSD300	3"	3.74"	150 PSI	7.0"	2.55 lbs.	29"	100'
RSD400	4"	4.77"	150 PSI	10.0"	5.51 lbs.	29"	100'
RSD600	6"	6.75"	150 PSI	22.0"	5.42 lbs.	29"	100'

TUBE White, FDA, 3-A*, Chlorobutyl REINFORCEMENT Spiral-plied synthetic fabric with dual wire helix RECOMMENDED CLEANING CIP, COP **COVER** Gray, EPDM w/white stripe **TEMP. RANGE** -40 to 225° F **COLORS AVAILABLE** Consult Factory

RSD Suction & Discharge BLUE



Product Description same as RSD Gray

MODEL	I.D.	0.D.	WORKING PRESSURE	MIN. BEND RADIUS	WEIGHT PER FT.	VAC. IN HG.	LENGTH
RSDB150	11/2"	2.06"	150 PSI	4.0"	1.03 lbs.	29"	100'
RSDB200	2"	2.57"	150 PSI	4.5"	1.32 lbs.	29"	100'
RSDB250	21/2"	3.12"	150 PSI	5.5"	1.84 lbs.	29"	100'
RSDB300	3"	3.74"	150 PSI	7.0"	2.55 lbs.	29"	100'

TUBE White, FDA, 3-A*, Chlorobutyl
REINFORCEMENT Spiral-plied synthetic fabric with dual wire helix
RECOMMENDED CLEANING (IP, COP

TUBE White, FDA, 3-A*, Chlorobutyl
REINFORCEMENT Spiral-plied synthetic fabric with dual wire helix
RECOMMENDED CLEANING (IP, COP

COVER Blue, EPDM w/white stripe TEMP. RANGE -40 to 225° F COLORS AVAILABLE Consult Factory

COVER Red, EPDM w/white stripe TEMP. RANGE -40 to 225° F **COLORS AVAILABLE** Consult Factory

RSD Suction & Discharge RED



Product Description same as RSD Gray

MODEL	I.D.	0.D.	WORKING PRESSURE	MIN. BEND Radius	WEIGHT PER FT.	VAC. IN HG.	LENGTH
RSDR150	11/2"	2.06"	150 PSI	4.0"	1.03 lbs.	29"	100'
RSDR200	2"	2.57"	150 PSI	4.5"	1.32 lbs.	29"	100'
RSDR250	21/2"	3.12"	150 PSI	5.5"	1.84 lbs.	29"	100'
RSDR300	3"	3.74"	150 PSI	7.0"	2.55 lbs.	29"	100'

RCT Comestible Transfer



Excellent choice for edible oils, and personal care products as well as most dairy applications. (Meets 3-A* standards, USDA acceptance and is FDA compliant). Rated for full transfer use up to 150 PSI, Nitrile hose is engineered to handle high temperatures and maintain product color, taste and aroma. A dual wire helix makes the RCT extremely flexible and easy to handle.

For quickest response, send ALL requests for quotes and purchase orders to:

sales@acesanitary.com

MODEL	I.D.	0.D.	WORKING PRESSURE	MIN. BEND RADIUS	WEIGHT PER FT.	VAC. IN HG.	LENGTH
RCT100	1"	1.50"	150 PSI	3.5"	.95 lbs.	29"	100'
RCT150	11/2"	2.13"	150 PSI	4.0"	1.10 lbs.	29"	100'
RCT200	2"	2.64"	150 PSI	4.5"	1.45 lbs.	29"	100'
RCT250	21/2"	3.19"	150 PSI	6.0"	1.90 lbs.	29"	100'
RCT300	3"	3.76"	150 PSI	7.0"	2.68 lbs.	29"	100'
RCT400	4"	4.77"	150 PSI	10.5"	3.54 lbs.	29"	100'

TUBE White, FDA, 3-A*, Nitrile REINFORCEMENT Spiral-plied synthetic fabric with dual wire helix RECOMMENDED CLEANING CIP, COP **COVER** White Nitrile w/white stripe TEMP. RANGE -25 to 250° F

ALL R-Series hose products meet/comply: USDA Class III requirements, FDA CFR Title 21.1772600, 3-A 18-03 *The 3-A 62-02, standard applies only to assemblies of 3/4" diameter and larger.

WARNING Working pressure ratings for all Flex-Rite[™] brand hoses are based on 70° F (ambient temperature). Working pressure and vacuum ratings will decrease as temperatures increase. For "R" series applications that exceed 200° F contact manufacturer for suggestions.



R-Series Rubber Hose

RBT Beverage Transfer



NEW

Now Stocked in / White · Blue

Black · Yellow

A heavy-duty discharge hose with suction capability is ideal for the highly demanding service of transferring liquid products in breweries, wineries and dairies. (Meets 3-A* standards, USDA acceptance and is FDA compliant). Bounce back design resists damage from kinking or flattening in high traffic areas.

			WORKING	MIN. BEND	WEIGHT	VAC.		
MODEL	I.D.	0.D.	PRESSURE	RADIUS	PER FT.	IN HG.	LENGTH	
RBT100	1"	1.66"	250 PSI	4.0"	.74 lbs.	20"	100'	
RBT150	11/2"	2.20"	250 PSI	5.5"	1.10 lbs.	20"	100'	
RBT200	2"	2.89"	250 PSI	6.5"	1.84 lbs.	20"	100'	
RBT300	3"	4.09"	250 PSI	10.0"	3.57 lbs.	20"	100'	

TUBE White, FDA, 3-A*, EPDM
REINFORCEMENT Spiral-plied synthetic fabric 4 plies 1.5"- 6 plies 2" & over
RECOMMENDED CLEANING CIP, COP

COVER Purple EPDM w/white stripe TEMP. RANGE - 40 to 225° F

COVER White EPDM w/white stripe

TEMP. RANGE -40 to 275° F

Custom Colors Available

RWD Washdown



This **premium** washdown hose is designed for **cleanup duties** in non-oily applications, dairies, creameries, breweries, food, beverage, meat and poultry processing plants. This premium quality hose is capable of handling hot water up to **275° F**. (Meets 3-A* standards, USDA acceptance and is FDA compliant). A chemically resistant hose, with a wrapped cover construction designed to provide excellent resistance to cuts and abrasion while providing handling stability.

			WORKING		WEIGHT	VAC.	
MODEL	I.D.	0.D.	PRESSURE	RADIUS	PER FT.	IN HG.	LENGTH
RWD075	3/4"	1.35"	300 PSI	-	.41 lbs.	-	200'
RWDB075	3/4"	1.35"	300 PSI	-	.41 lbs.	-	200'
RWD BK 075	5 3/4"	1.35"	300 PSI	-	.41 lbs.	-	200'
RWDY075	3/4"	1.35"	300 PSI	-	.41 lbs.	-	200'

TUBE White, FDA, 3-A*, EPDM

REINFORCEMENT Spiral-plied synthetic fabric 4 piles **RECOMMENDED CLEANING** CIP, COP

Note: *EPDM* not recommended for use with petroleum based fluids

See page 14 for additional washdown options.

RWS-L Wine & Spirits - Lite



RWS-L is a lightweight, extremely flexible hose. The exterior polymer blend with corrugations that are wide and smooth ensure **low friction** and ease of movement. This suction and discharge hose is designed for extra flex. **Wear resistance** is acheived by its "ARC" abrasion resistant cover. **RWS-L** delivers taste and odor free flow and easy clean up. (Meets 3-A* standards, USDA acceptance and is FDA compliant)

RWS Wine & Spirits



Exterior polymer blend with wide/smooth corrugations ensures **low friction** and ease of movement. This suction & discharge hose is designed for extra flex and **wear resistance**. (Meets 3-A* standards, USDA acceptance and is FDA compliant). Delivers taste and odor free flow and easy clean up.

I.D.	0.D.	WORKING PRESSURE	MIN. BEND RADIUS	WEIGHT PER FT.	VAC. IN HG.	LENGTH
11/2"	1.93"	115 PSI	3.0"	.65 lbs.	27"	130'
2"	2.44"	115 PSI	4.0"	.85 lbs.	27"	130'
21/2"	2.97"	115 PSI	5.0"	1.15 lbs.	27"	130'
3"	3.46"	115 PSI	6.0"	1.37 lbs.	27"	130'
	1 ¹ /2" 2" 2 ¹ /2"	1 ¹ / ₂ " 1.93" 2" 2.44" 2 ¹ / ₂ " 2.97"	I.D. O.D. PRESSURE 11/2" 1.93" 115 PSI 2" 2.44" 115 PSI	I.D. O.D. PRESSURE RADIUS 11/2" 1.93" 115 PSI 3.0" 2" 2.44" 115 PSI 4.0" 21/2" 2.97" 115 PSI 5.0"	I.D. O.D. PRESSURE RADIUS PER FT. 11/2" 1.93" 115 PSI 3.0" .65 lbs. 2" 2.44" 115 PSI 4.0" .85 lbs. 21/2" 2.97" 115 PSI 5.0" 1.15 lbs.	I.D. O.D. PRESSURE RADIUS PER FT. IN HG. 11/2" 1.93" 115 PSI 3.0" .65 lbs. 27" 2" 2.44" 115 PSI 4.0" .85 lbs. 27" 21/2" 2.97" 115 PSI 5.0" 1.15 lbs. 27"

TUBE White, FDA, 3-A*, Chlorobutyl
REINFORCEMENT High strength synthetic cord with steel wire helix
RECOMMENDED CLEANING CIP, COP

COVER Gray Thermoplastic w/white stripe
TEMP. RANGE -40 to 250° F

MODEL	I.D.	0.D.	WORKING PRESSURE	MIN. BEND RADIUS	WEIGHT PER FT.	VAC. IN HG.	LENGTH
RWS150	11/2"	2.09"	150 PSI	4.0"	1.00 lbs.	29"	130'
RWS200	2"	2.69"	150 PSI	5.0"	1.39 lbs.	29"	130'
RWS250	21/2"	3.13"	150 PSI	6.5"	1.68 lbs.	29"	130'
RWS300	3"	3.64"	150 PSI	7.5"	2.11 lbs.	29"	130'
RWS400	4"	4.77"	150 PSI	9.0"	3.15 lbs.	29"	130'

TUBE White, FDA, 3-A*, Chlorobutyl
REINFORCEMENT High strength synthetic cord with steel wire helix
RECOMMENDED CLEANING CIP, COP

COVER Red Thermoplastic w/white stripe **TEMP. RANGE** -40 to 250° F

ALL R-Series hose products meet/comply: USDA Class III requirements, FDA CFR Title 21.1772600, 3-A 18-03 *The 3-A 62-02, standard applies only to assemblies of 3/4" diameter and larger.

WARNING Working pressure ratings for all Flex-Rite[™] brand hoses are based on 70° F (ambient temperature). Working pressure and vacuum ratings will decrease as temperatures increase. For "R" series applications that exceed 200° F contact manufacturer for suggestions.



FPE UHMW-PF S&D



An economical alternative for fluoropolymer lined hose. With a low friction cover it's a significant addition to our chemical hose line. It handles the majority of common industrial chemicals in pressure, gravity and suction applications. FPE is crush and kink resistant and durable for challenging applications.

These FDA grade hoses are not suitable for 3-A applications

MODEL	I.D.	0.D.		MIN. BEND RADIUS	WEIGHT PER FT.	VAC. IN HG.	LENGTH
FPE075	3/4"	1.22"	150 PSI	3.15"	.46 lbs.		
FPE100	1"	1.46"	150 PSI	3.94"	.54 lbs.	28"	130'
FPE150	11/2"	2.00"	150 PSI	5.92"	.76 lbs.	28"	130'
FPE200	2"	2.52"	150 PSI	7.87"	1.21 lbs.	28"	130'

TUBE UPE, USP Class II & FDA Criteria REINFORCEMENT Spiral-plied synthetic fiber, steel & copper wire helix RECOMMENDED CLEANING CIP, COP **COVER** Green Thermoplastic w/white stripe TEMP. RANGE -31 to 212° F

FDF Dry Food Transfer



This suction and discharge hose, with it's anti-static tube and conductive cover is excellent for wet or dry abrasive materials, like sugar or powdered milk. It's designed to be extremely flexible and suited for extreme environments.

MODEL	I.D.	0.D.	WORKING PRESSURE	MIN. BEND RADIUS	WEIGHT PER FT.	VAC. IN HG.	LENGTH
FDF200	2"	2.64"	150 PSI	12.0"	1.89 lbs.	27"	130'
FDF300	3"	3.66"	150 PSI	18.0"	3.15 lbs.	27"	130'
FDF400	4"	4.72"	150 PSI	24.0"	4.52 lbs.	27"	130'

TUBE White, FDA, Anti-Static, NBR REINFORCEMENT Spiral ply cords w/2 steel helix wires and static wire RECOMMENDED CLEANING (IP, COP **COVER** Green w/conductive black stripe TEMP. RANGE -15 to 180°F

FRH Raised Helix



This hose is an excellent choice for receiving bays. Its exterior corrugations provide for tight bending and easy handling. Designed for adverse conditions or cleanup as water will not pool with use of the FRH. Versatile and flexible, this hose is ideal for suction and discharge use up to 150 PSI while not imparting taste or odor.

MODEL	I.D.	0.D.	WORKING PRESSURE	MIN. BEND RADIUS	WEIGHT PER FT.	VAC. IN HG.	LENGTH
FRH200	2"	2.59"	150 PSI	-	1.23 lbs.	29"	100'
FRH300	3"	3.58"	150 PSI	-	1.76 lbs.	29"	100'

TUBE White, FDA, 3-A*, Chlorobutyl REINFORCEMENT 2 ply synthetic fabric RECOMMENDED CLEANING CIP, COP

COVER Gray, w/orange PVC Helix TEMP. RANGE -25 to 180° F

PTFE Lined Hoses





Visit acesanitary.com for new additions and most up-to-date product information



T-Series Fluoropolymer Lined Hose

TSC Silicone Covered - Smooth Bore



This silicone covered, PTFE lined tube (tube: smooth bore with exterior convolutions) provides extreme flexibility. Exceptional for High Purity use in Pharmaceutical, Biotech and Foodstuffs industries. This hose will not impart taste or odor to products being transferred and provides cleaning ease both inside and out. TSC is excellent for use in hot oil or low velocity steam transfer applications.

TSC-C Carbon Filled - Anti-Static



While similar to the TXS, the **TXS-C** has a carbon filled tube for safety purposes - recommended for applications where static build-up is a concern.

TXS Smooth Bore - Extreme Flex



This ultra hygienic hose is heavy duty, and extremely flexible. It's smooth, easy to clean, PTFE bore imparts no odor or taste which makes it ideal for demanding applications in the Food, Bio, Pharma and Cosmetic industries.

TXS-C Carbon Filled - Anti-Static



While similar to the TXS, the **TXS-C** has a carbon filled tube for safety purposes - recommended for applications where static build-up is a concern.



TSP is a suction and discharge hose lined with co-extruded PTFE and has a smooth silicone cover (easily cleaned). This batch hose is produced without the the use of adhesives and is phthalate free. Co-extrusion allows your product to flow through a natural, non-pigmented PTFE surface. TSP's excellent chemical and mechanical properties are designed for use in the food, cosmetic, chemical and pharmaceutical industries.

TSP-C Carbon Filled - Anti-Static



Whiles similar to the TSP, the TSP-C has a carbon filled tube for safety purposes - recommended for applications where static build-up is a concern.

All "T-Series" hose meet **USP Class VI & FDA Criteria** - ALL liners are **extra thick** to provide better flex life and less permeation. **Anti-static** tube option available.

MODEL	I.D.	0.D.	WORKING PRESSURE	MIN. BEND RADIUS	WEIGHT PER FT.	VAC. IN HG.	LENGTH	
TSC025	1/4"	.46"	1100 PSI	.07"	.12 lbs.	29"	50'	
TSC037	3/8"	.61"	1000 PSI	1.0"	.14 lbs.	29"	50'	
TSC050	1/2"	.84"	870 PSI	1.5"	.25 lbs.	29"	50'	
TSC075	3/4"	1.12"	650 PSI	2.5"	.42 lbs.	29"	50'	
TSC100	1"	1.45"	580 PSI	4.0"	.57 lbs.	29"	50'	
TSC150	11/2"	2.03"	430 PSI	6.7"	1.14 lbs.	29"	50'	
TSC200	2"	2.56"	400 PSI	8.2"	1.58 lbs.	29"	50'	
TSC250	21/2"	3.17"	290 PSI	11.8"	2.41 lbs.	29"	50'	
TSC300	3"	3.65"	220 PSI	13.8"	2.96 lbs.	29"	50'	
TUBE PTFE (Natural/Anti-static), 3-A*, USP Class VI & FDA Criteria COVER White, Platinum Cured Sil REINFORCEMENT 316L Stainless Steel TEMP. RANGE - 100 to 400° F								

TSC-C addresses Static Electric concerns. A **PTFE** conductive liner with a carbon rich inner contact surface capable of conducting 1,000 microamps of current (1 milliamp) when 1000 volts (DC) or less is applied to the surface. The carbon is a **high purity furnace black and meets FDA 21CFR 178.3297**.

Please use "TSC-C" with the above MODEL description when ordering this hose.

MODEL	I.D.	0.D.	WORKING PRESSURE	MIN. BEND RADIUS	WEIGHT PER FT.	VAC. IN HG.	LENGTH
TXS050	1/2"	1.01"	580 PSI	2.4"	.27 lbs.	28"	32'
TXS075	3/4"	1.29"	580 PSI	3.2"	.60 lbs.	28"	32'
TXS100	1"	1.51"	580 PSI	4.7"	.67 lbs.	28"	32'
TXS150	1 ¹ /2"	2.10"	365 PSI	7.9"	1.18 lbs.	28"	32'
TXS200	2"	2.61"	365 PSI	9.8"	1.78 lbs.	28"	32'

TUBE PTFE (Natural/Anti-static), 3-A*, USP Class VI, REACH & FDA Criteria REINFORCEMENT Stainless Steel wire, helix RECOMMENDED CLEANING CIP, SIP, Autoclave

RECOMMENDED CLEANING CIP, SIP, Autoclave

COVER EPDM Cover TEMP. RANGE -40 to 302° F COVER OPTIONS Standard EPDM, SS Braid

MOLDED SML Molded Labels pg 23

TXS-C addresses Static Electric concerns. A **PTFE** conductive liner with a carbon rich inner contact surface capable of conducting 1,000 microamps of current (1 milliamp) when 1000 volts (DC) or less is applied to the surface. The carbon is a **high purity furnace black and meets FDA 21CFR 178.3297**.

Please use "TXS-C" with the above MODEL description when ordering this hose.

MODEL	I.D.	0.D.	WORKING PRESSURE	MIN. BEND RADIUS	WEIGHT PER FT.	VAC. IN HG.	LENGTH
TSP050	1/2"	.94"	200 PSI	2.0"	.31 lbs.	28"	32'
TSP075	3/4"	1.18"	180 PSI	3.0"	.41 lbs.	28"	32'
TSP100	1"	1.42"	180 PSI	3.5"	.51 lbs.	28"	32'
TSP150	11/2"	1.97"	150 PSI	5.5"	.84 lbs.	28"	32'
TSP200	2"	2.44"	105 PSI	7.0"	1.07 lbs.	28"	32'
TSP250	21/2"	3.13"	90 PSI	12.5"	1.80 lbs.	28"	32'
TSP300	3"	3.58"	75 PSI	15.0"	2.17 lbs.	28"	32'
TSP400	4"	4.61"	60 PSI	23.0"	3.40 lbs.	28"	20'

TUBE PTFE (Natural/Anti-static), 3-A*, USP Class VI, REACH & FDA Criteria **REINFORCEMENT** Spiral-plied synthetic fabric w/Stainless Steel wire, helix **RECOMMENDED CLEANING** CIP, SIP, Autoclave

COVER FDA, White, Smooth Silicone **TEMP. RANGE** -40 to 300° F **MOLDED SML** Molded Labels pg 23

11/4" Available Upon request - Consult Factory

TSP-C addresses Static Electric concerns. A **PTFE** conductive liner with a carbon rich inner contact surface capable of conducting 1,000 microamps of current (1 milliamp) when 1000 volts (DC) or less is applied to the surface. The carbon is a **high purity furnace black and meets FDA 21CFR 178.3297**.

Please use "TSP-C" with the above MODEL description when ordering this hose.

WARNING Working pressure ratings for all Flex-Rite™ brand hoses are based on 70° F (ambient temperature). Working pressure and vacuum ratings will decrease as temperatures increase. For "T" series applications that exceed 250° F contact manufacturer for suggestions.



T-Series Fluoropolymer Lined Hose

TRP EPDM Rubber Covered Smooth Bore



A suction/discharge hose with co-extruded PTFE tube. This batch traceable hose is produced without the use of adhesives and is phthalate free. It features S.S. Wire Helix & FDA Grade Backing Materials Ultra Flexible/High Purity

TSB Braided Smooth Bore



Excellent for fixed applications where minimal Abuse, handling or flexing exist. Available for "flared through" applications.

HOSE COVER OPTIONS AVAILABLE

TCB Steel Braided Convoluted



Kink resistant hose that is easy to flex and has a tighter bend radii than smooth bore. Openpitched, seamless, helical convolutions provide for easy cleaning and transport of pharmaceuticals, chemical, food and beverages.

HOSE COVER OPTIONS AVAILABLE

TCP Poly Braided Convoluted



Better abrasion resistance than metal braids, easy to flex and has a tighter bend radii than smooth bore. Kink resistant with open-pitched, seamless, helical convolutions that provide for easy cleaning and transport of pharmaceuticals, chemicals, food and beverages.

TVF VuFlo® Indicator



VuFlo® flow indicator allows quick verification of product volume and transfer through your system. Chemically resistant and designed to produce excellent performance in Dairy, Food & Beverage, Cosmetics, Pharmaceutical and Biotech applications. (Meets 3-A*, USDA, FDA and USP Class VI standards).

Visit acesanitary.com for new additions and most up-to-date product information

MODEL	I.D.	0.D.	WORKING PRESSURE	MIN. BEND RADIUS	WEIGHT PER FT.	VAC. IN HG.	LENGTH
TRP050	1/2"	1.00"	250 PSI	3.00"	.34 lbs.	28"	130'
TRP075	3/4"	1.22"	250 PSI	4.33"	.44 lbs.	28"	130'
TRP100	1"	1.46"	250 PSI	5.91"	.54 lbs.	28"	130'
TRP150	11/2"	2.00"	250 PSI	9.45"	.90 lbs.	28"	130'
TRP200	2"	2.60"	250 PSI	12.60"	1.38 lbs.	28"	130'
TRP250	21/2"	3.13"	250 PSI	16.90"	1.74 lbs.	28"	65'
TRP300	3"	3.58"	250 PSI	28.08"	2.30 lbs.	28"	65'
TRP400	4"	4.57"	250 PSI	25.59"	2.82 lbs.	28"	65'

TUBE PTFE FDA, 3-A*, USP Class VI, ISO Compliant REINFORCEMENT Stainless Steel Wire Helices RECOMMENDED CLEANING CIP, SIP, COP

COVER Green EPDM, Smooth w/white stripe **TEMP. RANGE** -40 to 302° F

MODEL	I.D.	0.D.	WORKING PRESSURE	MIN. BEND RADIUS	WEIGHT PER FT.	VAC. IN HG.	LENGTH
TSB025	1/4"	.41"	3000 PSI	1.7"	.16 lbs.	30"	50'
TSB037	3/8"	.53"	2500 PSI	2.0"	.16 lbs.	30"	50'
TSB050	1/2"	.63"	1425 PSI	6.5"	.16 lbs.	30"	50'
TSB075	3/4"	.86"	1000 PSI	8.2"	.20 lbs.	30"	50'
TSB100	1"	1.19"	1000 PSI	12.0"	.53 lbs.	30"	50'

TUBE PTFE unpigmented, USP Class VI & FDA Criteria REINFORCEMENT 1" double braided RECOMMENDED CLEANING CIP, SIP, Autoclave

COVER Stainless Steel braid **TEMP. RANGE** -20 to 425° F

MODEL	I.D.	0.D.	WORKING PRESSURE	MIN. BEND RADIUS	WEIGHT PER FT.	VAC. IN HG.	LENGTH
TCB050	1/2"	.75"	1425 PSI	2.0"	.19 lbs.	29"	50'
TCB075	3/4"	1.05"	1300 PSI	2.7"	.29 lbs.	29"	50'
TCB100	1"	1.35"	1100 PSI	4.0"	.51 lbs.	29"	50'
TCB150	11/2"	2.03"	700 PSI	6.0"	.81 lbs.	29"	50'
TCB200	2"	2.46"	525 PSI	7.5"	1.00 lbs.	29"	50'
TCB300	3"	3.70"	350 PSI	14.0"	-	29"	50'
TCB400	4"	5.00"	275 PSI	16.0"	-	29"	50'

TUBE PTFE unpigmented, USP Class VI & FDA Criteria **RECOMMENDED CLEANING** CIP, SIP, Autoclave

COVER Stainless Steel braid **TEMP. RANGE** -20 to 425° F

MODEL	I.D.	0.D.	WORKING PRESSURE	MIN. BEND RADIUS	WEIGHT PER FT.	VAC. IN HG.	LENGTH
TCP050	1/2"	.86"	475 PSI	2.0"	.12 lbs.	29"	50'
TCP075	3/4"	1.16"	425 PSI	2.7"	.18 lbs.	29"	50'
TCP100	1"	1.44"	375 PSI	4.0"	.26 lbs.	29"	50'
TCP150	11/2"	2.16"	325 PSI	6.0"	.47 lbs.	29"	50'
TCP200	2"	2.56"	275 PSI	7.5"	.54 lbs.	29"	50'
TCP300	3"	3.92"	225 PSI	14.0"	-	29"	50'
TCP400	4"	5.22"	100 PSI	16.0"	-	29"	50'

TUBE PTFE unpigmented, USP Class VI & FDA Criteria **RECOMMENDED CLEANING** CIP, SIP, Autoclave

COVER Blue polyproplene **TEMP. RANGE** -20 to 250° F

MODEL	I.D.	0.D.	WORKING PRESSURE	MIN. BEND RADIUS	WEIGHT PER FT.	VAC. IN HG.	LENGTH
TVF050	1/2"	.72"	200 PSI	RIGID	.18 lbs.	27"	12′
TVF075	3/4"	1.02"	175 PSI	RIGID	.33 lbs.	27"	12'
TVF100	1"	1.27"	125 PSI	RIGID	.43 lbs.	27"	12'
TVF150	11/2"	1.82"	105 PSI	RIGID	.74 lbs.	27"	12'
TVF200	2"	2.27"	75 PSI	RIGID	.80 lbs.	27"	12'
TVF250	21/2"	2.80"	50 PSI	RIGID	.88 lbs.	27"	12'
TVF300	3"	3.31"	45 PSI	RIGID	.99 lbs.	27"	12′
TUBE CLASS V	/I, FEP	RECO	MMENDED CLEAN	ING CIP, COP, SIP	TEMP.	RZNGE -80	to 450° F

4" Available Upon request - Consult Factory

T-Series Products meet/comply: USP Class VI, FDA CFR Title 21 177.2600, 3-A 20-23

*The 3-A 62-02, standard applies only to assemblies of 3/4" diameter and larger.

WARNING Working pressure ratings for all Flex-Rite[™] brand hoses are based on 70° F (ambient temperature). Working pressure and vacuum ratings will decrease as temperatures increase. For "T" series applications that exceed 250° F contact manufacturer for suggestions.



S-Series Silicone Hose

SCT Non-reinforced Tubing (see page 12)

All "S-Series" products meet or exceed **USP Class VI & FDA Criteria** Manufactured from high purity, platinum cured resin and fully traceable. Extractable & Leachable documentation available upon request.

SXW X-tremely Flexible, Wire Reinforced



SXW with low force-to-bend characteristics is an **X-tremely flexible** suction and delivery hose. Our phthalates free tubes are ideal for pharmaceutical, cosmetic and food products transfer. (Meets 3A*, USDA, FDA and USP Class VI standards).

This **High Purity Silicone** hose is manufactured to the longest length in the industry (130 feet).

Striking a balance between flexibility and strength, **SXW** is reinforced with 316L stainless steel wire.

WORKING MIN. BEND WEIGHT VAC. MODEL I.D. 0.D. **PRESSURE RADIUS** IN HG. LENGTH PER FT. SXW050 1/2" .94" 150 PSI 1.5" 0.31 lbs. 28" 130' SXW075 3/4" 150 PSI 0.40 lbs. 1.18" 2.0" 28" 130' SXW100 1" 1.42" 150 PSI 2.5" 0.49 lbs. 28" 130' 1.69" SXW125 11/4" 3.5" 0.65 lbs. 28" 137 PSI 130' SXW150 11/2" 2.00" 125 PSI 4.5" 0.81 lbs. 28" 130' 2" 1.05 lbs. 28" SXW200 2.52" 110 PSI 5.5" 130' SXW250 21/2" 3.09" 7.0" 1.55 lbs. 28" 85 PSI 130' SXW300 3" 3.58" **70 PSI** 9.0" 1.82 lbs. 28" 130'

14.5"

50 PSI

TUBE FDA, 3-A*, USP Class VI silicone - Platinum cured **REINFORCEMENT** 4 ply polyester fabric w/316L stainless steel wire helix **RECOMMENDED CLEANING** CIP, SIP, Autoclave

4.61"

SXW400

4"

COVER White translucent (colors available) **TEMP. RANGE** - 100 to 395° F

28"

130'

2.38 lbs.

SXD Fabric Reinforced Discharge



SXD like the SXW, is extremely easy to handle. Reinforced with four fabric layers ensures a balance between strength and lightness. Specially designed for **bulk transfer**, high-pressure, and light vacuum process applications. (Meets 3A*, USDA, FDA and USP Class VI standards). Short lengths are ideal for proportioning and load cells.

MODEL	I.D.	0.D.	WORKING PRESSURE	MIN. BEND Radius	WEIGHT PER FT.	VAC. IN HG.	LENGTH
SXD050	1/2"	.93"	150 PSI	8.0"	0.27 lbs.	26"	130'
SXD075	3/4"	1.22"	150 PSI	10.0"	0.37 lbs.	22"	130'
SXD100	1"	1.46"	125 PSI	12.0"	0.46 lbs.	18"	130'
SXD150	11/2"	1.97"	85 PSI	-	0.64 lbs.	12"	130'
SXD200	2"	2.48"	70 PSI	-	0.83 lbs.	8"	130'
SXD250	21/2"	3.01"	60 PSI	-	1.13 lbs.	6"	130'
SXD300	3"	3.50"	45 PSI	-	1.33 lbs.	4"	130'

TUBE FDA, 3-A*, USP Class VI silicone - Platinum cured **REINFORCEMENT** 4 ply polyester fabric **RECOMMENDED CLEANING** CIP, SIP, Autoclave

COVER White translucent (colors available) **TEMP. RANGE** -100 to 395° F

SSD Single Braid Discharge



A polyester braid reinforced silicone hose, processed with pharmaceutical grade elastomer, designed for mid-range pressures. Manufactured using reinforced polyester braid. Resists weathering and temperature extremes. (Meets 3A*, USDA, FDA and USP Class VI standards).

MODEL	I.D.	0.D.	WORKING Pressure	MIN. BEND RADIUS	WEIGHT PER FT.	VAC. IN HG.	LENGTH
SSD025	1/4"	.52"	160 PSI	1.3"	0.09 lbs.	-	50'
SSD037	3/8"	.66"	135 PSI	2.0"	0.13 lbs.	-	50'
SSD050	1/2"	.80"	130 PSI	2.5"	0.18 lbs.	-	50'
SSD062	5/8"	.97"	100 PSI	3.0"	0.22 lbs.	-	50'
SSD075	3/4"	1.10"	85 PSI	3.5"	0.26 lbs.	-	50'
SSD100	1"	1.36"	65 PSI	5.0"	0.31 lbs.	-	50'

TUBE FDA, 3-A*, USP Class VI silicone - Platinum cured REINFORCEMENT Single ply polyester braid RECOMMENDED CLEANING CIP, SIP, Autoclave **COVER** White translucent **TEMP. RANGE** - 100 to 395° F

For quickest response, send ALL request for quotes and purchase orders to: sales@acesanitary.com

ALL S-Series Products meet/comply: USP VI, USDA Class III requirements, FDA CFR Title 21 177.2600, 3-A 18-03 *The 3-A 62-02, standard applies only to assemblies of 3/4" diameter and larger.

WARNING: Working pressure ratings for all Flex-Rite™ Products are based on 70° F (ambient temperature). Working pressure and vacuum ratings will decrease as temperatures increase. For "S" series applications that exceed 250°F contact manufacturer for suggestions.



Traceability Solution...

for Silicone or Silicone covered hoses.

- Permanently Attached, No Product Contact
- Completely Sealed, Easy to Read Text
- Autoclavable, CIP & SIP Compatable
- Label Contains Custom Information as Needed
- Ouick Turn-around with Customized Text Available

SML Molded Labels



Customer Care

Ace Sanitary is committed to satisfying our customers' need for sanitary hose, hose couplings, assemblies, and accessories. Our aim is to achieve customer satisfaction with on-time delivery, quick turn-around, and quality products. Lean methods and continual improvement are used to ensure our customers receive a competitive price.



Scan for quickest access to acesanitary.com





te[™] A-Series Specialty Tubing

Most popular sizes shown, complete list available online



MODEL	I.D.	0.D.	WALL	LENGTH
APT187X375	3/16"	3/8"	3/32"	50'
APT250X500	1/4"	1/2"	1/8"	50'
APT375X625	3/8"	5/8"	1/8"	50'
APT500X750	1/2"	3/4"	1/8"	50'
APT750X1125	3/4"	1-1/8"	3/16"	50'

TUBE: 3-A* Class VI, FDA TPR RECOMMENDED CLEANING: Ethylene Oxide, Autoclave, Gamma TEMP. RANGE: -40 to +275° F



AST is also **WELDABLE**, designed and formulated to meet the critical demands of the medical, pharmaceutical, research, biotech and diagnostics industries. Our unique production method keeps the tubing round after autoclaving to insure better flow control in pumps and ease of welding.

MODEL	I.D.	0.D.	WALL	LENGTH
AST187X375	3/16"	3/8"	3/32"	50/100'
AST250X500	1/4"	1/2"	1/8"	50/100'
AST375X625	3/8"	5/8"	1/16"	50/100'
AST500X750	1/2"	3/4"	1/8"	50/100'
AST750X1000	3/4"	1″	1/8"	50/100'

TUBE: 3-A* Class VI, FDA TPE RECOMMENDED CLEANING: Ethylene Oxide, Gamma, Autoclave 275° F max. TEMP. RANGE: -100 to +250° F



Non-reinforced Tubing

SCT is a low-volatile grade, platinum-cured silicone tubing. Produced in an ISO Class 7 Clean Room specifically for use in critical biotech, pharmaceutical, cosmetic, biomedical and food applications. Works well as peristaltic pump tubing.

MODEL	I.D.	O.D.	WALL	LENGTH
SCT187X375	3/16"	3/8"	3/32"	25/50/100'
SCT250X500	1/4"	1/2"	1/8"	25/50/100'
SCT375X625	3/8"	5/8"	1/8"	25/50/100'
SCT500X750	1/2"	3/4"	3/4"	25/50/100'
SCT750X1000	3/4"	1″	1/8"	25/50/100'

TUBE: Translucent Silicone, RoHS, 3-A* CLASS VI - Platinum Cured RECOMMENDED CLEANING: ETO, SIP, Autoclave, Gamma TEMP. RANGE: -90 to +430° F



APF is a **Phthalate (DEHP) FREE** vinyl tubing. Designed to be softer for use with laboratory equipment and vacuum lines. It also addresses the concerns of REACH compliance and meets USP Class VI testing.

MODEL	I.D.	0.D.	WALL	LENGTH
APF250X500	1/4"	1/2"	1/8"	100'
APF375X500	3/8"	1/2"	1/16"	50/100'
APF500X750	1/2"	3/4"	1/8"	50/100'
APF625X1375	5/8"	1-3/8"	3/8"	50/100'
APF750X1000	3/4"	1″	1/8"	50/100'

0.D.

WALL

LENGTH

TUBE: 3-A* Class VI, FDA PVC RECOMMENDED CLEANING: Ethylene Oxide TEMP. RANGE: 25 to +150° F



ACT combines the outstanding characteristics of a chemically inert, USP Class VI certified clear liner of low density polyethylene (LDPE) with a high purity ethylene vinyl acetate (EVA) cover to produce flexible transparent tubing with very good burst strength.

٦					
d	ACT250X375	1/4"	3/8"	1/16"	50'
e /l	ACT375X500	3/8"	1/2"	1/16"	50'
e	ACT500X625	1/2"	5/8"	1/16"	50'
st .	ACT500X750	1/2"	3/4"	1/8"	50'
	ACT750X1000	3/4"	1"	1/8"	50'

I.D.

MODEL

TUBE: Translucent LDPE, RoHS, REACH, 3-A* CLASS VI COVER: Translucent EVA

RECOMMENDED CLEANING: ETO **TEMP. RANGE:** -60 to +150° F

^{*}The 3-A 62-02, standard applies only to assemblies of 3/4" diameter and larger.



P-Series PVC Hose

PCT Clear Non-reinforced Tubing



FDA PVC transparent tubing is a clear extrusion that is compliant with 3A1, USDA2, USP3, Class VI, FDA4, NSF5 standards.

PBT Braid Reinforced Tubing



Flexible clear tubing with multiple polyester braids gives dependable reinforcement for all suitable applications and is compliant with 3A1, USDA2, USP3, Class VI, FDA4, NSF5 & RoHS6 standards.

PWT Wire Reinforced Tubing



A heavy-duty hose with steel wire helix rod reinforcement, suitable for milk handling and food processing. It is compliant with 3A1, USDA2, USP3, Class VI, FDA4, NSF5 & RoHS6 standards and provides high suction even in higher temperatures.

PBW Suction/Transfer Hose



PBW combines polyester braids with steel wire of the PBT & PWT hoses to provide the benefits of both. It's compliant with 3A¹, USDA², USP³, Class VI, FDA⁴ & NSF⁵ standards.

PHH Suction/Transport Hose





A clear hose, reinforced with white helix rod is compliant with 3A¹, USDA² and FDA⁴ standards. It provides extreme low temperature flexibility, ideal for use in milk hauling.

PHC Suction/Transfer Hose



A clear hose, reinforced with clear helix rod is compliant with 3A1, USDA2 and FDA4 standards. Suited for in-plant environments, its low temperature flexibility is perfect for all liquid dairy or dry product transfers.

Note: PHH & PHC available with reusable fittings only

*The 3-A 62-02, standard applies only to assemblies of 3/4" diameter and larger.

WARNING: Working pressure ratings for all Flex-Rite[™] Products are based on 70° F (ambient temperature). Working pressure and vacuum ratings will decrease as temperatures increase. For "P" series applications that exceed 100°F contact manufacturer for suggestions

P-Series hoses are Phthalate (DEHP) FREE

MODEL	I.D.	0.D.	WORKING PRESSURE	MIN. BEND RADIUS	WEIGHT PER FT.	VAC. IN HG.	LENGTH
PCT050*	1/2"	.75"	45 PSI	-	.13 lbs.	-	100'
PCT075	3/4"	1.12"	40 PSI	-	.30 lbs.	-	100'
PCT100	1"	1.37"	35 PSI	-	.38 lbs.	-	100'
PCT150	11/2"	1.87"	35 PSI	-	.54 lbs.	-	50'
PCT200	2"	2.50"	35 PSI	-	.96 lbs.	-	50'

TUBE FDA, 3-A*, USP Class VI, PVC

REINFORCEMENT Clear extrusion no reinforcement

coren cicui	
TEMP. RANGE	25 to 150°F

COVER Clear

MODEL	I.D.	0.D.	WORKING PRESSURE	MIN. BEND RADIUS	WEIGHT PER FT.	VAC. IN HG.	LENGTH
PBT050*	1/2"	.81"	200 PSI	-	.13 lbs.	-	100'
PBT075	3/4"	1.12"	200 PSI	-	.22 lbs.	-	100'
PBT100	1"	1.37"	125 PSI	-	.30 lbs.	-	100'
PBT150	11/2"	1.94"	100 PSI	-	.64 lbs.	-	100'
PBT200	2"	2.49"	75 PSI	-	.94 lbs.	-	100'

TUBE FDA. 3-A*, USP Class VI. PVC **REINFORCEMENT** Clear extrusion with polyester textile inner braid COVER Clear TEMP. RANGE 25 to 150°F

MODEL	I.D.	0.D.	WORKING PRESSURE	MIN. BEND RADIUS	WEIGHT PER FT.	VAC. IN HG.	LENGTH
PWT050*	1/2"	.81"	150 PSI	2.0"	.21 lbs.	29"	100'
PWT075	3/4"	1.12"	200 PSI	3.0"	.36 lbs.	29"	100'
PWT100	1"	1.37"	100 PSI	4.0"	.44 lbs.	29"	100'
PWT150	11/2"	1.86"	50 PSI	6.0"	.58 lbs.	29"	50'
PWT200	2"	2.39"	50 PSI	8.0"	.84 lbs.	29"	50'
PWT250	21/2"	3.00"	50 PSI	10.0"	1.38 lbs.	29"	50'
PWT300	3"	3.50"	50 PSI	12.0"	1.64 lbs.	29"	50'

TUBE FDA, 3-A*, USP Class VI, PVC

REINFORCEMENT Clear extrusion with steel wire helix

COVER Clear TEMP. RANGE 25 to 150°F

MODEL	1.0	0.0	WORKING Pressure	MIN. BEND Radius	WEIGHT PER FT.	VAC. IN HG.	LENGTH
MODEL	I.D.	0.D.	PKESSUKE	KADIUS	PEK FI.	IN HG.	LENGIH
PBW050*	1/2"	.90"	250 PSI	2.0"	.26lbs.	29"	100'
PBW075	3/4"	1.19"	225 PSI	2.5"	.40 lbs.	29"	100'
PBW100	1"	1.45"	225 PSI	3.5"	.52 lbs.	29"	100'
PBW150	11/2"	2.03"	175 PSI	5.5"	.86 lbs.	29"	50'
PBW200	2"	2.60"	150 PSI	7.0"	1.28 lbs.	29"	50'

TUBE FDA, 3-A*, USP Class VI, PVC

REINFORCEMENT Electro-galvanized steel wire helix polyester textile inner braid TEMP. RANGE 25 to 150°F

COVER Clear

MODEL	I.D.	0.D.	WORKING PRESSURE	MIN. BEND RADIUS	WEIGHT PER FT.	VAC. IN HG.	LENGTH
PHH150	11/2"	1.79"	75 PSI	4.0"	.45 lbs.	28"	100'
PHH200	2"	2.33"	75 PSI	5.0"	.65 lbs.	28"	100'
PHH250**	21/2"	2.87"	55 PSI	8.0"	.84 lbs.	28"	100'
PHH300**	3"	3.42"	55 PSI	11.0"	1.18 lbs.	28"	100'

TUBE FDA, 3-A*, UHMW-PVC REINFORCEMENT White wire helix COVER Clear TEMP. RANGE -40 to 150° F

MODEL	I.D.	0.D.	WORKING PRESSURE	MIN. BEND RADIUS	WEIGHT PER FT.	VAC. IN HG.	LENGTH
PHC100	1"	1.28"	100 PSI	3.0"	.24 lbs.	29"	100'
PHC150	11/2"	1.80"	85 PSI	6.0"	.50 lbs.	29"	100'
PHC200	2"	2.36"	85 PSI	8.0"	.71 lbs.	29"	100'
PHC250**		2.88"	65 PSI	10.0"	.94 lbs.	29"	100'
PHC300**		3.42"	55 PSI	11.0"	1.14 lbs.	29"	100'

TUBE FDA, 3-A*, UHMW-PVC **REINFORCEMENT** Clear helix

COVER Clear TEMP, RANGE -4 to 150° F

¹3A-The PVC compound complies with the criteria in 3-A Sanitary Standards for Multiple-Use Plastic Materials, number 20.

²USDA - The PVC hose has been found chemically acceptable for use in slaughtering, processing, transporting, or storage areas in direct contact with meat or poultry food product prepared under Federal Inspection.

³USP - The PVC compound has been tested and meets the requirements of the USP guidelines, for Class VI Plastics.

⁴FDA - The PVC ingredients used are sanctioned for food contact use under CFR title 21, parts 170-199 or FD&C Act, section 409(h), notifications relating to food contact substance.

⁵NSF - The hose is certified under NSF/ANSI standard 51: Food Equipment Materials. The inner surface PVC Material is also certified as Pipes and Related Products under NSF/ANSI standard 61: Drinking Water System

**Bulk Only (Fittings not available)



IWD Washdown



Designed for cleanup duties in dairies, creameries breweries, food, beverage, meat and poultry processing plants. This is an economical, high quality hose capable of handling hot water up to 200° F. The extruded construction provides for excellent handling and flexibility. Abrasion resistant, non-marking cover maintains its sanitary appearance.

MODEL	I.D.	0.D.	WORKING PRESSURE	WEIGHT PER FT.
IWD075	3/4"	1.17"	300 PSI	.40 lbs

COVER White FPDM TIIRE Rlack FPDM **REINFORCEMENT** Two synthetic textile spiral cords TEMP. RANGE -20 to 200° F

- See RWD on page 6 for an FDA option to IWD -

ISH Steam



A rugged, abrasive and blister resistant hose for cleaning pumps. valves, tubing and equipment suitable for steam. Stands up to the harshest of environments with a specially formulated tube and cover that will not harden or crack during normal service. The steel braid reinforcement provides for safe use with steam pressures up to 250 PSI at 430° F.

MODEL	I.D.	0.D.	PRESSURE	PER FT.
ISH075	3/4"	1.25"	250 PSI	.48 lbs
TUBE Black C		nid	COVER Red TEMP. RAN	1 EPDM GE -40 to 430° F

MUBKING

WEIGHT

- Requires a Special Fitting consult factory -

Steam Hose Safety Facts

Working with steam can be very hazardous. Safety precautions should be observed when handling to minimize or eliminate personal injury or property damage.

Selection and use of steam hoses

- Make sure steam hose is identified as a steam hose. It should be identified, stating working pressure and temperature rating.
- Make sure working pressure and temperature is not exceeded.
- Do not allow hose to remain under pressure when not in use.
- Avoid excess bending or flexing of hose near the coupling. Straight line operation is preferred. If bends are necessary as part of operation, spring quards may help.

Maintenance Procedures

- Periodic inspection of hose should include looking for cover blisters and lumps
- Check for kinked areas that could damage hose.
- Drain hose after each use to avoid tube damage before hose is put back in operation, to avoid "pop corning" of the tube.
- Do not store hose over hooks.
- Steam hose lying on metal racks or installed around steel piping will dry out the hose, causing and cover cracking.

For quickest response, send ALL request for quotes and purchase orders to: sales@acesanitary.com

Represented is water when subjected to heat and pressure. Use only hoses specifically designed for each application.



SATURATED STEAM

	St	eam	Hose	e Cho	art	
450°						
400° ш						
R AT U R			18			100
TEMPERATURE 300°						
250°		70	7.7			0
200°					00	250
		UAGE	PRESSU	JKE, P	51	

JAI	UNAI	ED STEAM
Pres	age sure SI)	Temp. of Saturated Steam (F°)
1	0	239
2	2.5	257
5	0	298
7	5	320
10	0	338
12	.5	353
15	0	366
17	5	377
20	0	385
22	.5	400
25	0	413
)		



Specialty Molded & Jacketed Hose



Application: Customizable, flexible flow panel jumper that flexes due to expansion / contraction and ground movement. This flexibility allows for easy connection every time, which minimizes operator time connecting to the panel.

Tube: White FDA, 3-A Chlorobutyl

(Other compounds available: Silicone, EPDM, Nitrile, Viton)

Reinforcement: Spiral plied synthetic fabric w/wire helix

Cover: EPDM

(Other compounds available: Silicone, Chlorobutyl, Nitrile, Viton)

Temp. Range: -40 to 225° F **Working Pressure:** 200 PSI

Recommended Cleaning: CIP, COP

Sizes: 3/4" thru 6" I.D.

End Connections: Refer to Ace Sanitary catalog or website: **acesanitary.com**

Options: Cover colors, compounds, reinforcement, sample valves, proximity switches. Other options available upon request, consult factory.

_**WJ** Water Jacketed Hose



(Water Jacket can be added to any Flex-Rite hose)

CIP Insulated Hose



(Custom Insulation Package can be added to any Flex-Rite hose)

EHH Electrically Heated Hose Assemblies Protective Outer Cover



EHH is custom manufactured for a variety of applications to keep product flowing. Compared to single conductor heating elements, the **EHH** provides optimal heat transfer to a large (95%) surface area. Individual strand conductors are fixed in place and insulated with flexible, high-temperature fiber. The "Overwrap" layer of silicone rubber secures the conductors and provides a flexible cushion.



Applications:

- Gel Cap Production Packaging Industry
- Photographic Development Solutions
- Hot Oil Transfer
- Cosmetic Transfer
- Candy Manufacturing
- Chemical Transfer Testing
- Pharmaceutical Slurries
- Hot Fill
- Food Transfer (FDA approved)

Ace's proprietary Seal-Rite fittings are available in a wide range of end styles.

To order RMH or EHH contact the factory to discuss your specific application.



Assembly Types Molded Hose

Molded Ends





Scan **QR** code to open Single Use Tube Assemblies page on our website.



Single pin polysulfone clamps are lightweight and molded to provide even closing pressure. These clamps are highly recommended over standard steel version for molded hose ends.

SPP075 – all mini clamps SPP150 – 1 & 1.5" clamps SPP200 – 2" clamps SPP250 – 2.5" clamps SPP300 – 3" clamps

Molded Ends

Designed to provide the ultimate in sanitary flow, the "Crack and crevice free" ends come in a variety of configurations on Ace Sanitary "P" series hose using ultra high purity Hytrel. Applications include instances where the process demands no stainless steel wetted parts, lighter weight and OEM applications.

For our "A" series tubing, molded ends are available in Polypropylene, Hytrel and Polysulfone depending on the materials involved. Popular end styles would be Tri-Clamps, I-Lines, threaded ends and bevel seats.

For silicone products, we would offer silicone tri-clamp molded ends with either stainless steel or polysulfone back up rings or cups. Generally, molded ends also provide cost savings.

Note: For all molded ends in sanitary styles Molded plastic clamps are recommended as they provide 360 degrees of pressure vs. SS cast clamps that only provide a few pressure points in the circumference of the tri-clamp or I-line flanges.

(Example)

Molded Assembly Part Number

M / APT 050 TC050 TC050 OAL Molded End Style/Size 1st End Style / Size 2nd End Length" Hose/Tube I.D. Size **ACT** 025 TC TC **APF** 037 MT* MT* **APT** FT* FT* 050 **AST** 075 IM* IM* **PBT** IF* IF* 100 **PCT** 150 BS* BS* **PWT** CM* CM* PHC CONSULT FACTORY FOR ADDITIONAL CHOICES

PHH

SCT P - Poly Backup Cup

S - SS Backup Cup

Hose/Tube (example)

SCTP OR SCTS
SSDP OR SSDS

For quickest response, send ALL request for quotes and purchase orders to: sales@acesanitary.com

Overall length tolerances for assemblies are:

- 1/4" on assemblies to 24"
- 1/2" on assemblies to 25" to 60"
- 1% on assemblies over 60"

^{*} limited sizes & materials. Consult factory





Reusable Sanitary Fitting



BULK PART NO.	HOSE SIZE	CLAMP SIZE	O.D.	I.D.
SR050-TC	.50"	.50" MINI TC	.986"	.370"
SR075-TC	.75"	.75" MINI TC	.986"	.620"
SR100-TC	1.00"	1.00" TC	1.984"	.870"
SR150-TC	1.50"	1.50" TC	1.984"	1.370"
SR200-TC	2.00"	2.00" TC	2.516"	1.870"
SR250-TC	2.50"	2.50" TC	3.047"	2.370"
STED LID SIZES AL	ID OTHER END STY	LES AVAILABLE		

Field Attachable

Easy to assemble 3 pc reusable fittings with full traceability designed specifically for most Flex-Rite A. S & P-Series hose.

Lightweight, versatile, works with most hose types and wall thickness. Patent Pending and 3-A* Approved.

Suitable for use with Biotech, High Purity Water, Pharmaceutical, Food & Beverage, Personal Care, Electronics and Potable Water.





• 1/4" on assemblies to 24"

• 1% on assemblies over 60"

• 1/2" on assemblies to 25" to 60"



Internal Finish: 15 RA or Better, Electropolishing standard. Material: Type 316L Stainless Steel Insert with Delrin nut and sleeve Options: Custom Size Variations, Styles, Colors Available. Note: Step up Sizes Available

* Compliant with standards for Replacement Part Certification 62-02

SCT

PBT

PWT

PCT

ReUsable Assembly Part Number (Example)

RE / S / SSD 100 TC100 TC100 XX 144 ReUsable Nut Mat'l Hose/Tube Style / Size 2nd End Length" I.D. Size Style/Size 1st End Special Services S **APT** 025 = 1/4" TC = Sanitary Clamp (stepup available) 304 SS APF 037 = 3/8" TE = Butt Weld - Tube ADL 050 = 1/2" B SCT 062 = 5/8" Other Styles Available (consult factory) Blue SSD 075 = 3/4" Polymer SDB 100 = 1" SXD 150 = 1-1/2" Colors 200 = 2" SXW **Available SMW** CONSULT FACTORY FOR ADDITIONAL CHOICES (MIN. REQ'D) **SMD** For quickest response, send ALL request for quotes and PHH purchase orders to: sales@acesanitary.com PHC Overall length tolerances for assemblies are:



Hose Length Measurements

Ace Sanitary hose assemblies are generally measured from end to end. The exceptions to this practice are illustrated at left. JIC Female Swivel, Female Cam & Swivel, and Sanitary Bevel Seat fittings are measured lengthwise from the sealing surface of the fitting.


Length Tolerance


Up to 24" OAL assemblies: 1/4" (.250") Over 24" up to 60": 1/2" (.500")

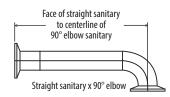
Over 60": 1%




The following illustrations show how to measure the overall length (OAL) of Ace Sanitary hose assemblies, including 45° and 90° elbow fittings. Examples are shown with clamp style sanitary fittings.

















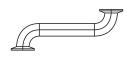


Rotation Notes:

When ordering double elbow hose assemblies, angular orientation between the elbows is expressed in degrees. The angle is measured counterclockwise from the centerline of the nearest fitting when the fitting is positioned at 6 o'clock to the centerline of the other fitting, as shown at right.

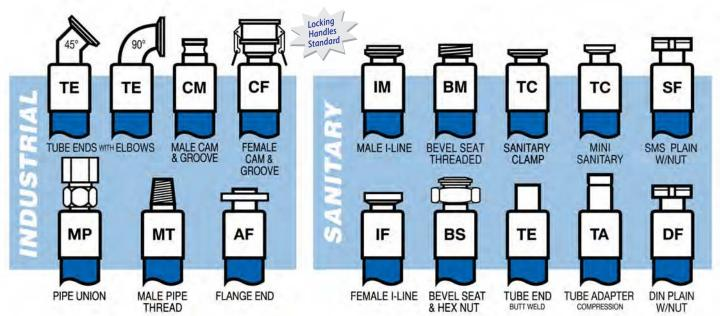


(Front view) Angle orientation measured in degrees (counterclockwise)



(Side view) 180° configuration

Popular End Connector Styles Complete listing on page 19.







Assembly Part Number

(Example)

RSD 050 TC 050

050 TC

288

Hose

TRP

TSB

TCB

TCP

TVF

SXW

SXD

SSD

PCT

PBT PWT PBW Sizes

Style / Size 1st End I.D. Size

Style / Size 2nd End

Assembly Length (INCHES)

Hose	I.D. Size	End Style
RDC	025 = 1/4"	TC = Sanita

aryClamp (stepup available) **RES** 037 = 3/8" TE = Butt Weld - Tube **RCR** 050 = 1/2" BS = Bevel Seat - Plain w/nut 062 = 5/8" BM = Bevel Seat - Threaded **RSD RCT** 075 = 3/4" IF = I - Line - Female **RBT** 100 = 1" IM = I - Line - Male 150 = 1-1/2" **RWD** JM = John Perry - Threaded

RWS 200 = 2" JF = John Perry - Plain w/nut

FRH 250 = 2-1/2" QM = Q - Line**FDF** 300 = 3" CF = Cam - Female**FPE** 400 = 4" CM = Cam - Male

TSC 600 = 6" MT = Male - NPT Pipe Thread **TXS** FT = Female - NPT Pipe Thread **TSP**

AF = Flange End

FF = BSM - Flat Face Plain w/nut See FM = BSM - Flat Face Threaded

Product RF = RJT - Plain w/nut**Pages** RM = RJT - Threaded

SF = SMS - Plain w/nutfor

SM = SMS - Threaded DF = DIN - Plain w/nut

DN = DIN - Threaded

TA = Compression Tube End

END STYLE



Seal-Rite

CONSULT FACTORY FOR ADDITIONAL CHOICES

For quickest response, send ALL request for quotes and purchase orders to: sales@acesanitary.com

Overall length tolerances for assemblies are:

- 1/4" on assemblies to 24"
- 1/2" on assemblies to 25" to 60"
- 1% on assemblies over 60"



Installation Information

Chemical Charts are located on our website

Prior to Installation

inspect hose completely for signs of obvious damage. Possible damage may include cuts to cover, kinking, broken braids and crushing. This damage can reduce hose life and pressure rating.

Do Not Use any damaged hose.

Hose should be application specific. Review materials, pressures, chemical compatibility, temperature and environment to ensure proper selection of hose.

- Failure of hose will occur when hose is bent (Fig. 1) beyond minimum bend radius. Bend radii are given for individual products and sizes. The bend radius values must be observed (measure to inside radius of fluoropolymer-lined hose and the centerline for stainless steel metal hose) for hoses to be installed properly. Occasionally, vacuum and pressure ratings are based on not to exceed 2% minimum bend radius. The manufacturer should be contacted for specific hose rating and data.
- Restrict hose movement to a single plane (Fig. 2) to minimize resultant twisting or torque. Within the bending plane is where flexing should occur. Stress fatigue increases with excessive bending of hose.
- Axial or twisting movement (Fig. 3) should be eliminated. The likelihood of leakage or failure increases for hoses that are twisted (torqued) during assembly. Floating flanges or swivel-type fittings (i.e., JIC) can eliminate improper twisting.
- Avoid stretching or compressing the hose (Fig. 4) along its longitudinal axis with in-line installation.

Motion Calculations

Axial Motion: Motion that occurs when a hose is compressed along its longitudinal axis. Axial motion is only applicable in very short lengths of annular hose only. Fluoropolymer lined hose should not be subjected to axial motion.

Offset Motion: Motion that occurs when one end of the hose is deflected in a plane perpendicular to its longitudinal axis with the ends remaining parallel. In offset applications where motion is repeated, the offset should never exceed 25% of the minimum bend radius. To calculate the required live length to achieve a desired offset, use the following calculations:


 $LL = \sqrt{6YR + Y^2}$

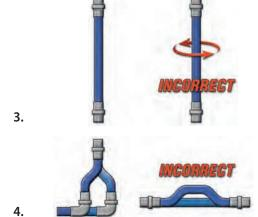
LL = Hose live length, inches

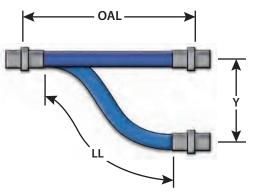
= Min. Bend Radius, inches

= Offset, inches

OAL = LL + Fittings Length + (2x nominal hose diameter)







Note: Where offset motion "Y" occurs on both sides of hose centerline, the hose live length should be based on total travel, or 2Y. The modified calculation will be:

$$LL = \sqrt{12YR + (2Y)^2}$$



Bend Radius (fluoropolymer hose and all rubber hose)

 The radius of a bent section of hose measured to the innermost surface of the curved portion (R1)

Bend Radius (metal hose)

• The radius of a bent section of hose measured to the hose centerline (R2)

Minimum Bend Radius

• The smallest radius at which a hose can be used

Force to Bend

• The amount of stress required to induce bending around a specific radius - a measure of stiffness

Maximum Rated Working Pressure

• The maximum pressure hoses should be subjected to on a continuous basis

Maximum Rated Test Pressure

• The maximum rated pressure is multiplied by 150%

Nominal Rated Burst Pressure

• The average pressure at which the core of braid will rupture at ambient temperature

Pressure / Temperature Correction

• Hose pressure capabilities decrease as the temperature increases. Consult factory to determine pressure rating at elevated temperatures

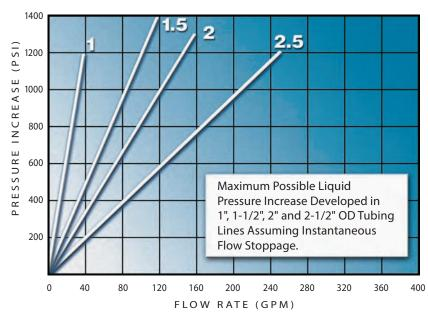
Flexibility / Bend Radius Reprinted from RMA Hose Handbook IP-2 Fourth Edition

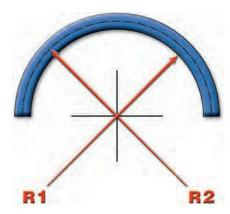
Flexibility and minimum bend radius are important factors in hose design and selection if it is known that the hose will be subjected to sharp curvatures in normal use. When bent at too sharp an angle, hose may kink or flatten in the cross-section. The reinforcement may also be unduly stressed or distorted and the hose life thereby shortened.

Adequate flexibility means the hose should be able to conform to the smallest anticipated bend radius without over stress. The minimum bend radius is generally specified for each hose in this catalog. This is the radius to which the hose can be bent in service without damage or appreciably shortening its life. The radius is measured to the inside of the curvature.

Hydraulic Shock...

Due To Instantaneous Pressure Increase





Bend Radius All (except Metal Hose) Measure to inside radius

Bend Radius for Metal Hose, Measure to centerline radius

Formula to determine minimum hose length given bend radius and degree of bend required:

$$L = \frac{A}{360^{\circ}} \times 2\pi B$$

L = Minimum length of hose to make bend (bend must be made equally along this portion of hose length)

A = Angle of bend

B = Given bend radius of hose

 $\pi = 3.14$

Example: To make a 60° bend at the hose's rated minimum bend radius of 15 cm

$$L = \frac{60}{360^{\circ}} \times 2 \times 3.14 \times 15 \cong 16 \text{ cm}$$

Thus, the bend must be made over approximately 16 cm of hose length. The bend radius used must be equal to or greater than the rated minimum bend radius. Bending the hose to a smaller bend radius than minimum may kink the hose and result in damage and early failure.



Accessories

Clamps, Reducers & Hose Supports

Seal-Rite[™] Hose Clamp



CLAMP CROSS-SECTIONS

Engineered Hygienic Clamps





Block A Profile
UNIFORM RADIAL LOAD

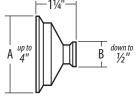
Typical Profile INTRUSION/GAPPING

The Seal-Rite GRQ Clamps are optimized for both gasket load and clamp geometry. A patented clamp design features uniform gasket loading, flexibility for challenging alignments, and extended joint life. Achieve maximized joint life while decreasing the potential for gasket intrusion or gapping. Double-Pin Hinge enables sealing of out of tolerance joints with less stress.

Seal-Rite[™] *Gauge Reducer*



For available sizes: Please contact the factory

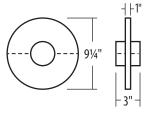


Saves transition time!


Seal-Rite[™] *Hose Support*



For use with: RSD, RDC, RES, RCR, RCT, RWS, RWS-L In sizes: 1½" - 2" - 3" - 4"



Seal-Rite[™] *Fitting Bumper*



For available sizes: Please contact the factory

BUMPER should be installed during assembly

Protect Your Investment

Wrap-Rite[™] Easy Install



Helps Control Condensation

Added safety to reduce possibility of workplace burn injuries.

Fiberglass Free and doesn't release airborne particulates. The Seal-Rite Gauge Reducer provides easy and quick transition for a variety of applications. These reducers are machined from 316L Stainless Steel and are permanently marked with heat number. They are electropolished in compliance with the highest sanitary standards. These reducers provide solutions when standard concentric reducers aren't conducive for tight, confined areas.

The Seal-Rite Hose Support provides additional protection for your transfer hoses. In environments where abnormal cover wear can occur, you can lift up and extend the life of your hose. The two halves easily attach with two recessed locking screws. The lightweight design, wide outer edges and even wider collar provides stability which eliminates kinking. Our supports are ideal for use in receiving bays to eliminate damming or pooling water.

The Seal-Rite Fitting Bumper provides additional protection for your floors and fittings. The bumper elevates the fitting while absorbing the occasional mishap.

This product is a Minimum Order" item. Consult factory about ordering.

Wrap-Rite is designed to reduce the risk of burns with insulated material that's flexible, easily trimable and self-connecting. It easily wraps around hot flexible metal hoses, pipes, valves and a variety of high temperature transfer lines. Wrap-Rite is ideal for use in production, clean-room and lab environments. For applications where condensation is a problem, Wrap-Rite can reduce/prevent its occurrence.



Molded Labels, Racks & Custom Fabrication

Traceability Solution...

for Silicone or Silicone covered hoses.

- Permanently Attached, No Product Contact
- Completely Sealed, Easy to Read Text
- Autoclavable, CIP & SIP Compatable
- Label Contains Custom Information as Needed
- Quick Turn-around with Customized Text Available



SML Molded Labels



Stainless Hose Racks

Proper hose storage is critical to maintain the working life of hose assemblies. Stainless Space[™] Hose Racks are the perfect solution to organizing your sanitary hose assemblies. When used properly, these Racks ensure that each hose is



stored in accordance with the manufacturer's recommendations.

Features & Benefits

- Compact designs for use in any clean environment.
- Extends hose working life and ensures 100% drainage.
- Eliminates clutter and enhances safety.
- Stores hoses, clamps gaskets and adapters in one convenient location.
- Conforms with FDA and 3A regulations for hose storage.

Stainless Steel Fabrications and Customs Designs Include:

Container & Utensils

- Travs
- Funnels
- Pans
- Samplers

Ladders

Non-folding

Work Tables

- Heavy Duty
- Meets Sanitary Specs
- Variety of Configurations

Stools

• Functional & Dependable

Custom Furniture

- Cabinets
- Cupboards
- Carts
- Bench Tops

HRM

"Mobile" Hose Rack



Hose Sling Hose Support



Protect Your Investment

Designed to suspend hoses in a polyurethane saddle. Each model comes complete with its own UV treated sling, which is fastened in a choker position. Hose Sling provides for OEM's minimum bending radius to protect hose from kinking and to prolong the life of the hose.

Vue-Gard Protective Shield



These "See-Thru" shields withstands temperatures up to 300°F and pressure to 1000 PSI

Special fabrication for flow indicators, pressure vessels, heat exchangers and various instruments used in process industries.



Equipment

Testing, Production, Marking



This test bench assures that your assembly has been joined correctly. The programmable PLC Controller gives the operator the ability to pre-program and repeat a test sequence. (optional save to USB)

Cutoff Saws

These rugged, dependable saws offer features not found on other saws. Choose the one with the capabilities and features which meet your individual requirements.

Molded Label Machines

Equipment to make permanent labels on silicone or silicone covered hose. Label can contain part number, date, serial number or custom information as needed.



Part Marking

MINI/135E

The MLM fiber laser system packs a powerful punch and gives users maximum application flexibility. Front mounted controls make operation simple.

A USB connection to a laptop or desktop PC is all that is required to start programming. Quickly mark text, barcodes, serial and date codes, graphics and more.



Ace Sanitary

Equipment

Washdown, Crimpers

Washdown Station

The Ace Sanitary Washdown Station delivers a high temperature wash down using a proprietary mixing valve that combines steam and water for a constant stream at the operator's set temperature.

The intuitive safety shutoff feature essentially eliminates the "hose full of steam" problem of the past, decreasing hazardous conditions.

With a single moving part, the thermal actuator within the mixing valve cartridge, the Ace Sanitary Washdown Station ensures long, uninterrupted use and silent operation, even in high mineral content water conditions. The HCX
(Hot/Cold Water
Mixing) Station
combines simplicity
and cost effectiveness
with the reliability and
safety inherent in all
washdown stations by
Ace Sanitary

For quickest response, send ALL requests for quotes and purchase orders to: sales@acesanitary.com

Flex-Crimp™ brand of crimpers are powerful machines capable of crimping a variety of sanitary, hydraulic, composite and industrial hoses. All Flex-Crimp models come standard with a quick- change tool for quick and easy die changes. The touch screen crimp controller takes the guess work out of crimping with easy machine calculations.

Ace Sanitary





The Flex-Crimp system continuously crimps to within.005" every time. The Flex-Crimp line of products offers the most consistent crimp in the market today and comes with a one-year manufacturer's warranty.

The CC38 crimper with 240 ton crimping

force has the capacity to crimp 1 1/4" multi spiral hydraulic hose and 2" industrial hose.



ite[™] Product Selection

STAMPED

This acronym that will assist you in specifying the correct hose and fitting.



Identify the I.D. (inside diameter) of the hose



Identify both working (product being transfered) and cleaning temperatures



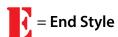
Identify how the hose assembly will be used: equipment type and environmental conditions



Identify all fluids being transfered (product & cleaning) to choose chemically-compatible materials



Identify both working & cleaning (maximum) pressures to assure proper hose selection



Identify the connection type and allignment needed



Identify any special packaging or delivery needs for hose shipment

Cautionary Statement

All products are in the nature of commodities and they are sold by published specifications and not for particular purposes, uses or applications. Purchaser shall first determine their suitability for the intended purposes, uses or applications and shall either conduct its own engineering studies or tests, or retain qualified engineers, consultants or testing laboratories and consult with them before determining the proper use, suitability or propriety of the merchandise or products for the intended purposes, uses or applications.

Purchaser shall follow all instructions contained in sellers catalogs, brochures, technical bulleting and other documents regarding the product. Purchasers or users of the products should frequently and consistently undertake inspections and protective measures with respect to the use and application of products, which should include the examination of tube and cover, conditions of the hose or tubing and the identification, repair or replacement of sections showing cracking, blistering, separations, internal and external abrasions, leaking or slipped couplings or connections and make proper proof tests.

Limited Warranty

The merchandise or products sold or distributed by seller are warranted to its customers to be free from defects in material and workmanship at the time of shipment by us, subject to the following provisions. Unless otherwise specified, all warranty claims shall be made within six(6) months after product ship date by seller - see packing slip for details. Seller's liability hereunder is limited to the purchase price of any products proving defective, or at seller's option, to the replacement of such products upon which its authorized return to seller.

This warranty is in lieu of and excludes all other warranties, expressed, implied, statutory, or otherwise created under applicable law including, but not limited to, the warranty of merchantability and the warranty of fitness for a particular purpose. In no event shall seller or manufacturer of the product be liable for special, incidental, or consequential damages, including loss of profits, whether or not caused by or resulting from the negligence of seller and /or the manufacturer of the product, unless specifically provided herein. In addition, this warranty shall not apply to any products or portions thereof which have been subjected to abuse, misuse, improper installation, maintenance or operation, electrical failure or abnormal conditions, and to products which have been tampered with, altered, modified, repaired, reworked by anyone not approved by seller, or used in any manner inconsistent with the provisions of the "cautionary statement" above.



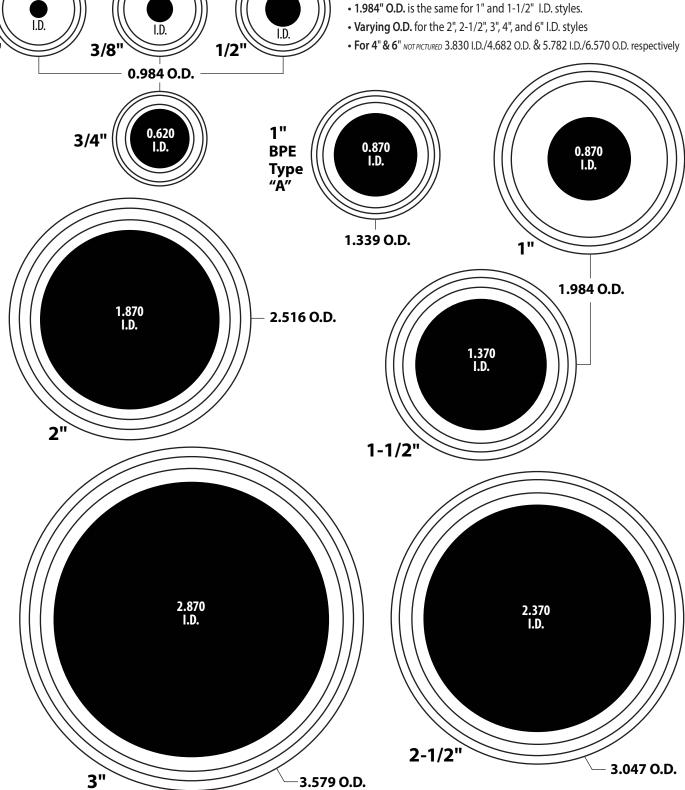
1/4"

Sanitary Clamp Fitting



These actual-size drawings are provided for your convenience and ordering accuracy when specifying sanitary fittings.

• 0.984" O.D. is the same for 1/4", 3/8", 1/2", 3/4" I.D. styles.



Product Specific Literature is available on our Website



For quickest response, send ALL request for quotes and purchase orders to: sales@acesanitary.com



Scan **QR** code to visit acesanitary.com for new additions and most up-to-date product information

DISTRIBUTED BY



